



Spec No.: DS-30-99-659 Effective Date: 05/20/2000

Revision: -

LITE-ON DCC

RELEASE

BNS-OD-FC001/A4

Property of Lite-on Only

FEATURES

- *0.28-inch (7.0-mm) DIGIT HEIGHT.
- *CONTINUOUS UNIFORM SEGMENTS.
- *LOW POWER REQUIREMENT.
- *EXCELLENT CHARACTERS APPEARANCE.
- *HIGH BRIGHTNESS & HIGH CONTRAST.
- *WIDE VIEWING ANGLE.
- * SOLID STATE RELIABILITY.
- *CATEGORIZED FOR LUMINOUS INTENSITY.

DESCRIPTION

The LTS-2801AGis a 0.28-inch (7.0-mm) digit height single digit seven-segment display. This device utilizes green LED chips, which are made from GaP on a transparent GaP substrate, and has a gray face and white segments.

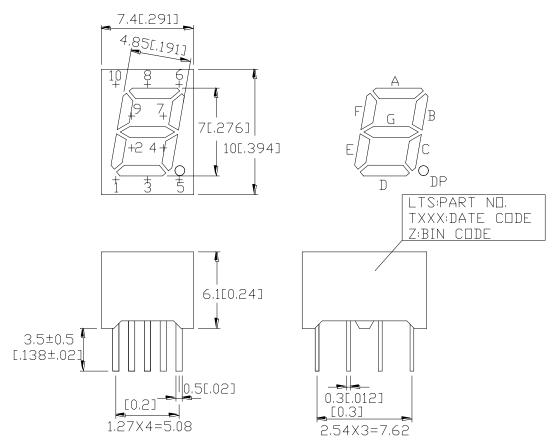
DEVICE

PART NO.	DESCRIPTION		
GREEN	Common Anode		
LTS-2801AG	Rt. Hand Decimal		

PAGE: PART NO.:LTS-2801AG 1 of 5

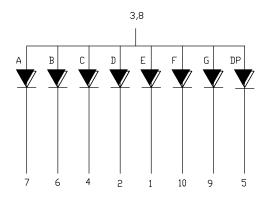
Property of Lite-on Only

PACKAGE DIMENSIONS



NOTES: All dimensions are in millimeters. Tolerance is \pm 0.25 mm (0.01") unless otherwise noted.

INTERNAL CIRCUIT DIAGRAM



PART NO.:LTS-2801AG PAGE: 2 of 5

Property of Lite-on Only

PIN CONNECTION

No.	CONNECTION
1	CATHODE E
2	CATHODE D
3	COMMON ANODE
4	CATHODE C
5	CATHODE D.P.
6	CATHODE B
7	CATHODE A
8	COMMON ANODE
9	CATHODE G
10	CATHODE F

PAGE: PART NO.:LTS-2801AG 3 of 5

Property of Lite-on Only

ABSOLUTE MAXIMUM RATING AT T_A=25°C

PARAMETER	MAXIMUM RATING	UNIT			
Power Dissipation Per Segment	75	mW			
Peak Forward Current Per Segment (1/10 Duty Cycle, 0.1ms Pulse Width)	100	mA			
Continuous Forward Current Per Segment	25	mA			
Derating Linear From 25°C Per Segment	0.33	mA/°C			
Reverse Voltage Per Segment	5	V			
Operating Temperature Range	-35°C to +85°C				
Storage Temperature Range	-35°C to +85°C				
Solder Temperature: max 260°C for max 3sec at 1.6mm below seating plane.					

ELECTRICAL / OPTICAL CHARACTERISTICS AT T_A=25°C

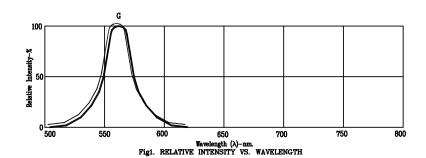
PARAMETER	SYMBOL	MIN.	TYP.	MAX.	UNIT	TEST CONDITION
Average Luminous Intensity	Iv	800	2000		μcd	I _F =10mA
Peak Emission Wavelength	λр		565		nm	I _F =20mA
Spectral Line Half-Width	Δλ		30		nm	I _F =20mA
Dominant Wavelength	λd		569		nm	I _F =20mA
Forward Voltage Per Segment	VF		2.1	2.6	V	I _F =20mA
Reverse Current Per Segment	Ir			100	μΑ	V _R =5V
Luminous Intensity Matching Ratio	Iv-m			2:1		I _F =10mA

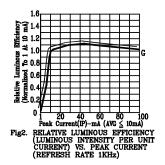
Note: Luminous intensity is measured with a light sensor and filter combination that approximates the CIE (commission international DE L'clariage) eye-response curve.

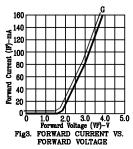
PART NO.:LTS-2801AG PAGE: 4 of 5 Property of Lite-on Only

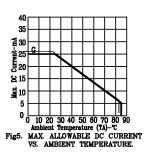
TYPICAL ELECTRICAL / OPTICAL CHARACTERISTIC CURVES

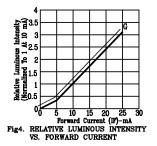
(25°C Ambient Temperature Unless Otherwise Noted)

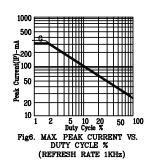












NOTE: G=GREEN

PART NO.:LTS-2801AG PAGE: 5 of 5