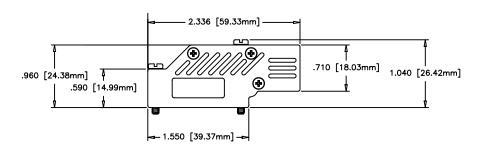
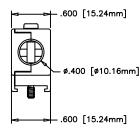




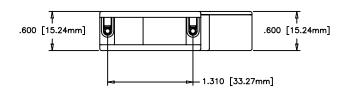
\* UNLESS OTHERWISE SPECIFIED TOLERANCES ON DECIMAL IS: ANGLE ± 1° UNIT: MM





ORDER CODES:

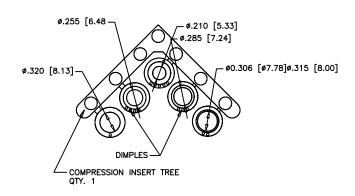
15-WAY | 1060-0135-02 | MHDCMR15-ULP






#2-56 PHILLIPS HEAD MACHINE SCREW - STAINLESS STEEL

QTY.: 3 EACH





#4-40 X 0.770" SLOTTED CAPTIVE SCREW - LOW CARBON STEEL, NICKEL PLATED QTY.: 1 EACH



#4-40 X 1.140" SLOTTED CAPTIVE SCREW - LOW CARBON STEEL, NICKEL PLATED QTY.: 1 EACH

CONNECTOR COVER:

1.MATERIAL: ZINC ALLOY

2.FINISH: NICKEL PLATING PER NTC SPECIFICATION N/T 000400 3. DIMENSIONS: INCHES [MM]

4.TOLERANCE: ±0.015 [0.381]

COMPRESSION INSERT TREE 1.MATERIAL: THERMOPLASTIC

2.COLOR: BLACK

3.DUROMETER: 75 ±5 TYPE A PER ASTM D2240

4.DIMENSIONS: INCHES [MM]

5.TOLERANCE: ±0.020 [0.508]

22	2	Z	Z	Zhann
Z		Z	2	20000

THESE DRAWINGS AND SPECIFICATIONS ARE THE PROPERTY OF MH CONNECTORS LTD. AND SHALL NOT BE REPRODUCED, COPIED OR USED AS THE BASIS FOR THE MANUFACTURE OR SALE OF APPARATUS WITHOUT WRITTEN PERMISSION.

DRAWN DATE 07-09-13 Johnny APPROVED DATE



THIS SERIES FULLY CONFORMS TO THE EUROPEAN UNION DIRECTIVES 2002/95/EC AND 2002/96/EC FOR RoHS COMPLIANCY.



MH CONNECTORS LTD.

SCALE REV: SHEET OF 1 OF 1 2.0 DRAWING No.

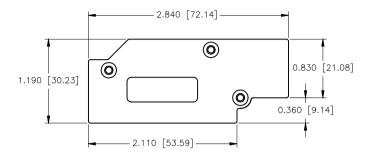
MHDCMR15-ULP

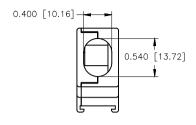
THIS IS A C.A.D. GENERATED DRAWING
DD NOT MAKE MANUAL REVISIONS TO MASTER.

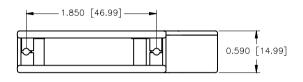


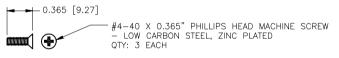
\* UNLESS OTHERWISE SPECIFIED TOLERANCES ON DECIMAL IS:  $\pm 0.015$  (0.381)

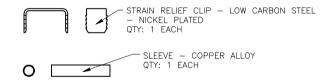
UNIT: INCH (MM)

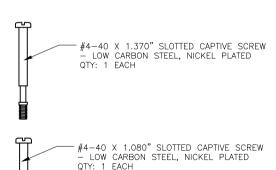












## CONNECTOR COVER:

1. MATERIAL: ZINC ALLOY 2. FINISH: NICKEL PLATING

THESE DRAWINGS AND SPECIFICATIONS ARE THE
PROPERTY OF MH CONNECTORS LTD. AND SHALL NOT
BE REPRODUCED, COPIED OR USED AS THE BASIS FOR
THE MANUFACTURE OR SALE OF APPARATUS WITHOUT
WRITTEN PERMISSION.

DRAWN	DATE	
Haley	08-08-14	
APPROVED	DATE	



THIS SERIES FULLY CONFORMS TO THE EUROPEAN UNION DIRECTIVES 2002/95/EC AND 2002/96/EC FOR RoHS COMPLIANCY.



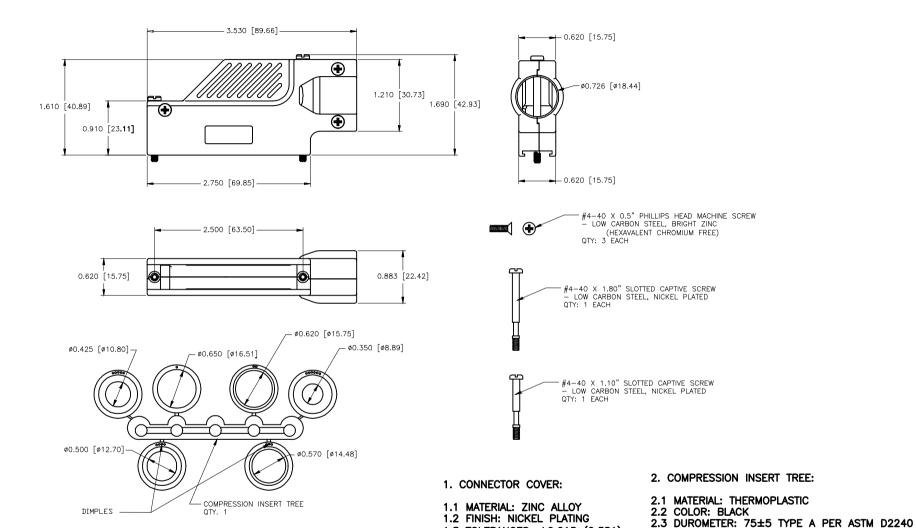
MH CONNECTORS LTD.

DCMR25-ULP



\* UNLESS OTHERWISE SPECIFIED TOLERANCES ON DECIMAL IS:

UNIT: INCH (MM)



THESE DRAWINGS AND SPECIFICATIONS ARE THE PROPERTY OF MH CONNECTORS LTD. AND SHALL NOT BE REPRODUCED, COPIED OR USED AS THE BASIS FOR THE MANUFACTURE OR SALE OF APPARATUS WITHOUT

1.3 TOLERANCES: ±0.015 (0.381)

WRITTEN PERMISSION.

DRAWN DATE 08-11-14 Haley APPROVED DATE

2.4 TOLERANCES: ±0.020 (0.508)

**COMPLIANT** 



MH CONNECTORS LTD.

SCALE SHEET OF REV: 1 OF 1 1.0 DRAWING No DCMR37-ULP

THIS SERIES FULLY CONFORMS TO THE **EUROPEAN UNION DIRECTIVES 2002/95/EC** AND 2002/96/EC FOR RoHS COMPLIANCY.