Features LED DRIVER	<ul> <li>60W Class II AC-DC LED Power Supply</li> <li>Dual Mode CV or CC Output</li> <li>Power Factor Corrected</li> <li>Universal Input Voltage Range</li> <li>User Adjustable Current Limit (/OF)</li> <li>Thermal Feedback Dimming (/TOF)</li> <li>Waterproof Enclosure (/IP67)</li> <li>cUL/UL8750 Certified, CE Marked</li> <li>Class 2 Power Unit UL1310</li> <li>High Efficiency</li> <li>Long 5 Year Warranty</li> </ul>	۲ ۳ ۴
Description		Si

The RACD60 is a compact universal input voltage 60W constant constant current power module suitable for driving high power LEDs. The LED driver has a dual mode of operation:- CV mode: at loads below the preset current limit, the RACD60 behaves as a fixed voltage source. CC mode: at loads above the preset current limit, the RACD60 behaves as a fixed current source. Thus the same power supply can be used with both CV and CC LED modules. The RACD60 series have a universal input voltage range with active power factor correction and are fully protected against output short circuit, overload and over-temperature. Three versions are available: a low cost open-frame with either internal (/OF) or external user-adjustable current limit (/TOF), and a sealed IP67 potted version (/IP67) with factory set output currents for outdoor or high humidity applications.

#### **Selection Guide**

Sciection dur	uc				
Part Number	Output Voltage Range (min - max)	Output Current Range (min - max)	Factory Set Current Limit	Efficiency (230VAC) Typ.	Output Power Range
RACD60-4200*	11 - 13.5V	3570 - 4200mA	4.2A	85%	40-60W
RACD60-2400*	17 - 24V	2150 - 2500mA	2.4A	87%	30-60W
RACD60-2100*	21 - 28V	1400 - 2140mA	2.1A	89%	30-60W
RACD60-1400*	21 - 28V	1400 - 2140mA	1.4A	89%	30-60W
RACD60-1050*	38 - 54V	700 - 1100mA	1.0A	89%	27-60W
RACD60-700*	38 - 54V	700 - 1100mA	0.7A	89%	27-60W

\* use suffix /OF for open frame version (standard) - output current limit adjustable with on-board trimmer

\* use suffix /TOF for open frame version with thermal feedback - output current limit externally adjustable.

\* use suffix /IP67 for waterproof potted version - fixed output currents only

ordering examples:

RACD60-700/OF= open frame, adustable current limit preset to 700mA.

RACD60-1050/T0F=open frame,1050mA, adjustable 700-1050mA with ext. voltage or PWM signal.

RACD60-1400/IP67 = enclosed IP67 waterproof, non-adjustable 1400mA output.

Note: all currents within range are available - use RACD60-xxxx/IP67 where xxxx is the desired fixed current e.g. RACD60-900/IP67 = enclosed IP67 waterproof, non-adjustable 900mA output.

Specifications (typical at 25°C and after warm up time unless otherwise specified )

Input Voltage Range	All Versions	90-264VAC
Rated Power		60 Watts max.
Input Frequency Range	All Versions	50/60 Hz
Power Factor Correction	Full Load, 115VAC/230VAC	> 0.9
THD	Full Load, 115VAC	17% max.
	Full Load, 230VAC	20% max.
Input Current (full load)	115VAC/230VAC	0.8A / 0.4A max.
Inrush Current (cold start)	115VAC/230VAC	25A / 50A max.
Leakage Current	230VAC/63Hz	<0.7mA max.
Input Fuse	Built-in	3.15A Slow Blow
Output Current Accuracy	Full load	±5%
Output Current Adjust	Preset Potentiometer (/OF)	75% to 100% approx.
	External Voltage (/TOF)	
Line Voltage Regulation	LL to HL at Full Load	±4% typ.
Load Voltage Regulation	60% to 100% Load	±5% typ.
Minimum Load Current		see table
Operating Frequency	All Versions	65kHz typ.





# 60 Watt PFC Single Output







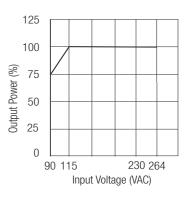
ESUVEOE

UL 8750 Certified cUL 8750 Certified\* EN 61347 Certified



\* except 700mA/1100mA Versions

#### Input Voltage Derating (Ta=25°C)



#### Note:

All LED Drivers may not be used without a load. They must be switched on the primary side only. Noncompliance may damage the LED or reduce its lifetime.

**Refer to Application Notes** 

continued on next Page

## LIGHTLINE AC/DC-Converter

# RACD60 Series

#### Specifications (typical at 25°C and after warm up time unless otherwise specified

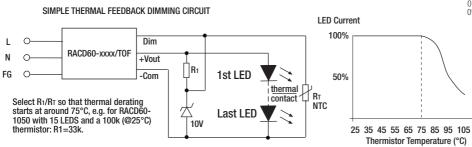
input to filter ground         1880VAC / 1 minut           output to filter ground         500VAC / 1 minut           cient         All Versions         ±0.02%/°C ty           All Versions         105% ty           tion         Continuous, Hiccup, Automatic Resta           Voltage         4200mA         19VD           2400mA         25VD           2100mA/1400mA         29VD           1050mA/700mA         55VD           st (/TOF only)         External Voltage (1-10V)         10.5V ma           iver Range         free air convection, with derating         -30°C to +70°           aphs)         Case temperature (/IP67)         85°C ma           e Range         -40°C to +85°         -40°C to +85°           non-condensing         95% RH ma           extcrion         Open Frame (/OF, /TOF)         In66           Potted Version (/IP67)         IP6           Open Frame (/OF, /TOF)         165           Potted Version (/IP67)         165           Potted Version (/IP67)         165           Potted Version (/IP67)         200		
output to filter ground         500VAC / 1 minut           cient         All Versions         ±0.02%/°C ty           All Versions         105% ty           tion         Continuous, Hiccup, Automatic Resta           Voltage         4200mA         19VD           2100mA/1400mA         29VD           1050mA/700mA         55VD           st (/TOF only)         External Voltage (1-10V)         10.5V main           st (/TOF only)         External Voltage (1-10V)         300Hz main           ure Range         free air convection, with derating         -30°C to +70°           aphs)         Case temperature (/IP67)         85°C main           e Range         -40°C to +85°         -40°C to +85°           non-condensing         95% RH main         -30% RH main           action         Open Frame (/OF, /TOF)         Indoor Use On           Potted Version (/IP67)         IP66           Open Frame (/OF, /TOF)         165           Potted Version (/IP67)         200	solation Voltage (60H	
Lient         All Versions         ±0.02%/°C typ           All Versions         105% typ           Lion         Continuous, Hiccup, Automatic Resta           Voltage         4200mA         19VD           2400mA         25VD           2100mA/1400mA         29VD           1050mA/700mA         55VD           st (/TOF only)         External Voltage (1-10V)         10.5V ma           External PWM (10V)         300Hz ma           ure Range         free air convection, with derating         -30°C to +70°           aphs)         Case temperature (/IP67)         85°C ma           e Range         -40°C to +85°         ma           non-condensing         95% RH ma         95% RH ma           vction         Open Frame (/OF, /TOF)         Indoor Use On         Peter Version (/IP67)         IP6           Plastic Resin with Fibreglass (UL94V-4           Open Frame (/OF, /TOF)         165         Potted Version (/IP67)         105           Potted Version (/IP67)         105         200         200		
All Versions       105% ty         tion       Continuous, Hiccup, Automatic Resta         Voltage       4200mA       19VD         )       2400mA       25VD         2100mA/1400mA       29VD         1050mA/700mA       55VD         st (/TOF only)       External Voltage (1-10V)       10.5V mathing         External PWM (10V)       300Hz mathing         ure Range       free air convection, with derating       -30°C to +70°         aphs)       Case temperature (/IP67)       85°C mathing         e Range       -40°C to +85°       non-condensing         iction       Open Frame (/OF, /TOF)       Indoor Use On         Potted Version (/IP67)       IP6       Plastic Resin with Fibreglass (UL94V-4         Open Frame (/OF, /TOF)       165       Potted Version (/IP67)       165         Potted Version (/IP67)       165       Potted Version (/IP67)       165		
Ion       Continuous, Hiccup, Automatic Resta         Voltage       4200mA       19VD         )       2400mA       25VD         2100mA/1400mA       29VD         1050mA/700mA       55VD         st (/TOF only)       External Voltage (1-10V)       10.5V mathing         internal Voltage (1-10V)       10.5V mathing       300Hz mathing         internal Voltage (1-10V)       300Hz mathing       -30°C to +70°         internal Voltage (1-10V)       10.5V mathing       -40°C to +85°         internal Voltage (1-10F)       Indoor Use 0       10.5V mathing	emperature Coefficie	
Voltage4200mA19VD2400mA25VD2100mA/1400mA29VD1050mA/700mA55VDist (/TOF only)External Voltage (1-10V)ist (/TOF only)External Voltage (1-10V)ist (/TOF only)External Voltage (1-10V)ist (/TOF only)External PWM (10V)ist (/TOF)Indoor Use On Potted Version (/IP67)ist (/TOF)Indoor Use On Potted Version (/IP67) <t< td=""><td>Overload Protection</td></t<>	Overload Protection	
2400mA         25VD           2100mA/1400mA         29VD           1050mA/700mA         55VD           st (/TOF only)         External Voltage (1-10V)         10.5V max           External PWM (10V)         300Hz max           ure Range         free air convection, with derating         -30°C to +70°           aphs)         Case temperature (/IP67)         85°C max           e Range        40°C to +85°           non-condensing         95% RH max           vection         Open Frame (/OF, /TOF)         Indoor Use On           Potted Version (/IP67)         IP6           Open Frame (/OF, /TOF)         165           Potted Version (/IP67)         165	Short Circuit Protectio	
2100mA/1400mA         29VD           1050mA/700mA         55VD           1050mA/700mA         55VD           st (/TOF only)         External Voltage (1-10V)         10.5V mathematic           External PWM (10V)         300Hz mathematic         300Hz mathematic           ure Range         free air convection, with derating         -30°C to +70°           aphs)         Case temperature (/IP67)         85°C mathematic           e Range         -40°C to +85°           non-condensing         95% RH mathematic           ection         Open Frame (/OF, /TOF)         Indoor Use On           Potted Version (/IP67)         IP6           Open Frame (/OF, /TOF)         165           Potted Version (/IP67)         165           Potted Version (/IP67)         165           Potted Version (/IP67)         165           Potted Version (/IP67)         165	Open Circuit Output V	
1050mA/700mA         55VD           st (/TOF only)         External Voltage (1-10V)         10.5V max           External PWM (10V)         300Hz max           ure Range         free air convection, with derating         -30°C to +70°           aphs)         Case temperature (/IP67)         85°C max           e Range         -40°C to +85°           non-condensing         95% RH max           ection         Open Frame (/OF, /TOF)         Indoor Use On           Potted Version (/IP67)         IP6           Open Frame (/OF, /TOF)         165           Potted Version (/IP67)         165	Zener Diode Clamp)	
In the section of the	ypical Values	
External PWM (10V)300Hz mailure Rangefree air convection, with derating-30°C to +70°aphs)Case temperature (/IP67)85°C maile Range-40°C to +85°non-condensing95% RH mailectionOpen Frame (/OF, /TOF)Indoor Use OnPotted Version (/IP67)IP6Open Frame (/OF, /TOF)165Potted Version (/IP67)165Potted Version (/IP67)2001p1p1p1p		
ure Range       free air convection, with derating       -30°C to +70°         aphs)       Case temperature (/IP67)       85°C mathematic         e Range       -40°C to +85°         non-condensing       95% RH mathematic         ection       Open Frame (/OF, /TOF)         Indoor Use On       Potted Version (/IP67)         Plastic Resin with Fibreglass (UL94V-f         Open Frame (/OF, /TOF)       165         Potted Version (/IP67)       106	Output Current Adjust	
aphs)       Case temperature (/IP67)       85°C ma         e Range       -40°C to +85°         non-condensing       95% RH ma         action       Open Frame (/OF, /TOF)       Indoor Use On         Potted Version (/IP67)       IP6         Open Frame (/OF, /TOF)       IP6         Potted Version (/IP67)       165         Potted Version (/IP67)       105		
e Range       -40°C to +85°         non-condensing       95% RH mail         ection       Open Frame (/OF, /TOF)       Indoor Use On         Potted Version (/IP67)       IP6         Plastic Resin with Fibreglass (UL94V-C         Open Frame (/OF, /TOF)       165         Potted Version (/IP67)       200         1p       1p	Dperating Temperatur	
non-condensing 95% RH max ection Open Frame (/OF, /TOF) Indoor Use On Potted Version (/IP67) IP6 Plastic Resin with Fibreglass (UL94V- Open Frame (/OF, /TOF) 165 Potted Version (/IP67) 200	refer to derating grap	
ection Open Frame (/OF, /TOF) Indoor Use On Potted Version (/IP67) IP6 Plastic Resin with Fibreglass (UL94V-C Open Frame (/OF, /TOF) 165 Potted Version (/IP67) 200	Storage Temperature	
Potted Version (/IP67) IP6 Plastic Resin with Fibreglass (UL94V- Open Frame (/OF, /TOF) 165 Potted Version (/IP67) 200	lumidity	
Plastic Resin with Fibreglass (UL94V-( Open Frame (/OF, /TOF) 165 Potted Version (/IP67) 200 1p	Environmental Protect	
Open Frame (/OF, /TOF)         165           Potted Version (/IP67)         200           1p         1p		
Potted Version (/IP67) 200 1p	CB Material	
1¢	Veight	
	Packing Quantity	
EN 55015, EN61347-1, EN61347-2-1	MC	
Certified to meet EN 61000-3-2 (Class C, Full load) and EN 61000-3-	larmonics	
(using MIL-HDBK-217F, 25°C) 583 x 10 <sup>3</sup> hou	MTBF	
LED Lighting Safety Report: E34696 UL8750	Safety Standards L	
LED Lighting Safety (Canada) Report: E34696 CUL8750	L	
Class 2 Power Supply Safety Report: E34696 UL1310	С	
Extra Low-Voltage Class 2 OutputReport: E34696CSA C22.2 No. 223-M91	Extra Low-Voltage Class 2 Output	
LED equipment for lighting application Report: E34696 CSA C22.2 No. 250.13-12		
CE LVD Directive -all models EN61347	С	
	nput/Output Connect	

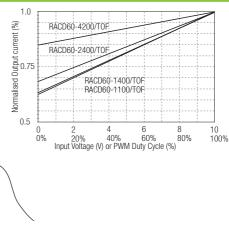
RACD60



#### /TOF Output Current Adjustment

The /TOF offers the possibility to derate the output current with an external voltage or PWM signal. Thermal feedback derating is an effective way to reduce the LED current at high temperatures to avoid over-stressing the LED.



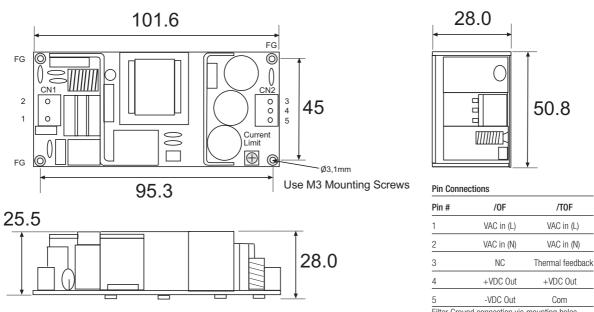


www.recom-international.com

## **LIGHTLINE** AC/DC-Converter

#### Package Style and Pinning

#### RACD60-xxxx/OF and RACD60-xxxx/TOF



Filter Ground connection via mounting holes Dimension Tolerance  $\pm$  0.25 mm

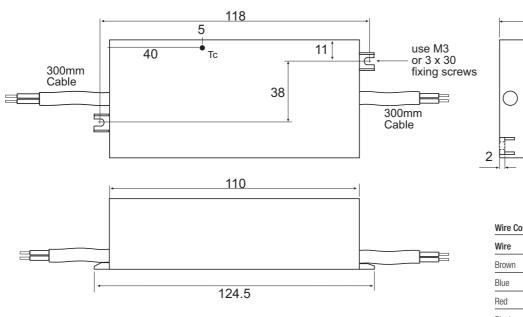
RACD60

Series

#### Package Style and Pinning

# **RACD60**

## RACD60-xxxx/IP67

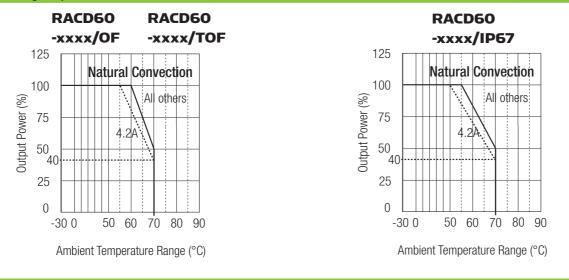


Wire Connections		
Wire	Function	
Brown	VAC in (L)	
Blue	VAC in (N)	
Red	+VDC Out	
Black	-VDC Out	
Dimension Tolerance ± 0.25 mm		

### **LIGHTLINE** AC/DC-Converter

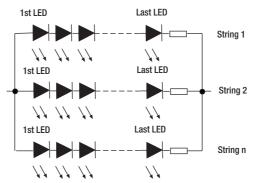


#### **Derating Graphs**



#### **Application Information**

LEDs are typically wired in series to make a string of LEDs and then the strings can be wired in parallel to generate enough light. If only two or three strings are wired in parallel then it is recommended to add resistors (e.g. 0.5R) to each string to help balance out the LED currents in each string. All strings must share a common heatsink for better current matching.



A typical 1W high brightness white LED has a forward voltage of around 3.3V at its operating temperature and draws 350mA. Thus each LED actually draws about 1.15W. Similarly, 3W white LEDs have usually the same forward voltage but can be run at 700mA or more. Using the LED datasheet specification, the optimum LED arrangement and the best driver for each application can be worked out.

The tables below show some examples. Other LED combinations may have different forward voltages at their recommended operating currents.

1W LEDS	LED Arrangement	AC/DC Driver
24	2 Strings of 12	RACD60-700
26	2 Strings of 13	RACD60-700
28	4 Strings of 7	RACD60-1400
30	3 Strings of 10	RACD60-1050
33	3 Strings of 11	RACD60-1050
35	5 Strings of 7	RACD60-2100
35	7 Strings of 5	RACD60-2400
36	3 Strings of 12	RACD60-1050
39	3 Strings of 13	RACD60-1050
42	3 Strings of 14	RACD60-1050
42	7 Strings of 6	RACD60-2400
42	14 Strings of 3	RACD60-4200
45	3 Strings of 15	RACD60-1050

3W LEDS	LED Arrangement	AC/DC Driver
12	12 in series	RACD60-700
14	2 Strings of 7	RACD60-1400
18	3 Strings of 6	RACD60-2100
18	6 Strings of 3	RACD60-4200

High Power LEDs	LED Arrangement	AC/DC Driver
Cree CXA2011	Single Array	RACD60-1050
Cree XM-L	6 in series	RACD60-2100
Lumiled Rebel	13 in series	RACD60-700
Osram Dragon	14 in series	RACD60-1050
Bridgelux RS	Single Array	RACD60-2100
Helieon	Single Module	RACD60-1400

The product information and specifications are subject to change without prior notice. All products are designed for non-safety critical commercial and industrial applications. The Buyer agrees to implement safeguards that anticipate the consequences of any failures that might cause harm, loss of life and/or damage property.